Weekly Influenza News



Week 7: February 10 to 16, 2019

Week in Review:

Influenza Activity Indicator	Assessment of Indicator*	Interpretation
<u>Reported cases</u>	Lower	37 local lab-confirmed cases reported in week 7; 57 cases reported in week 6
Percent Positive of Flu Specimens [†]	Lower	Simcoe Muskoka: - flu A (22.0%); flu B (0.0%) Ontario: - flu A (16.1%); flu B (0.3%)
	Similar	Five institutional influenza outbreaks reported for the 2018-19 season to date.
^{Solution} Local Emergency Department respiratory visits: week 7	Similar	Percentage of visits is similar compared to previous week and lower compared to the same period for the 2017-18 season.
Week 7 Overall Assessment February 10 to 16, 2019		Reported Activity Level: Localized
	Similar	36 cases of Flu A in SMDHU this week. 1 case of Flu B in SMDHU this week.

Predominant Influenza Strains: Influenza A (H1N1)

Notes: Reported activity level is based on the weekly submission of Appendix C to Public Health Ontario. Definition available here.

*Compared to previous surveillance week

† Reported for week 6

Reported Local Influenza Cases

In Simcoe Muskoka, there have been **436 lab-confirmed influenza cases reported** as of 19 February 2019. 37 (8.5%) of which were reported in week 7 – this is lower compared to week 6.

Of the 430 reported influenza A cases, only 67 have been subtyped:

- 51/67 (76%) are influenza A, H1 strain / H1N1 pdm09
- 16/67 (24%) are influenza A, H3 strain

Lab-confirmed Influenza Cases	Week 7		Season-to-Date		
	N	%	N	%	
Influenza A	36	97%	430	99%	
Influenza B	1	3%	6	1%	
Influenza A & B	0	0%	0	0%	
Total	37	100%	436	100%	
Notes: Data source: Communicable Disease Intake Database, extracted on February 19, 2019.					

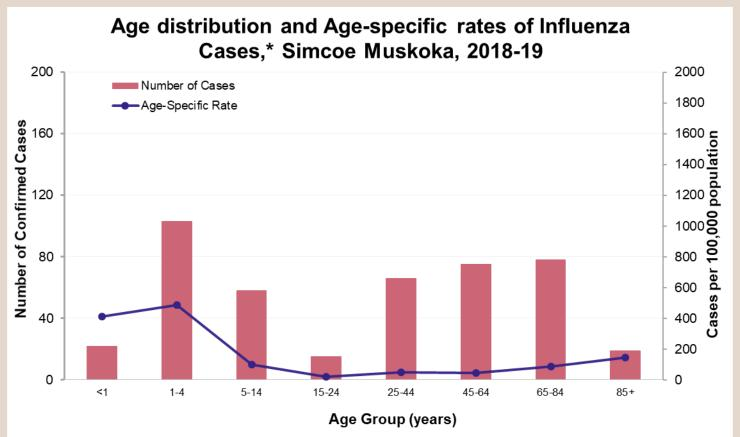
Table 1: Summary of influenza cases for 2018-19 season

Age Distribution

For the season-to-date, the majority of cases (78%) have been reported in individuals under the age of 65 years, with the highest age-specific rates being seen in children between one and four years (42% of cases have been in those under the age of 14 years). Only 22% of cases have been reported in individuals aged 65 and older.

Median age of reported flu cases: 31 years

Figure 1: Number and Age-specific Rate of Influenza Cases by Age Group, Simcoe Muskoka, September 2018 to present

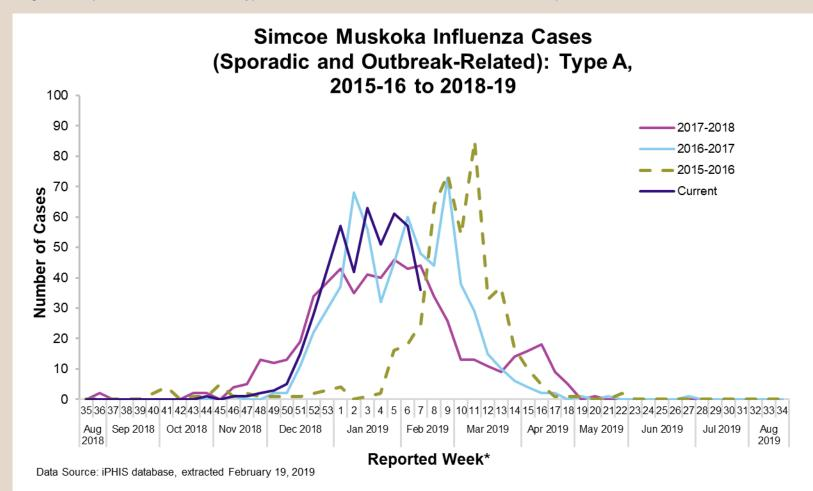


Data Source: CD Intake database, extracted February 19, 2019. Population Estimates, Intellihealth, extracted August 2017. Note: Population estimates are for 2016 for Simcoe Muskoka region.

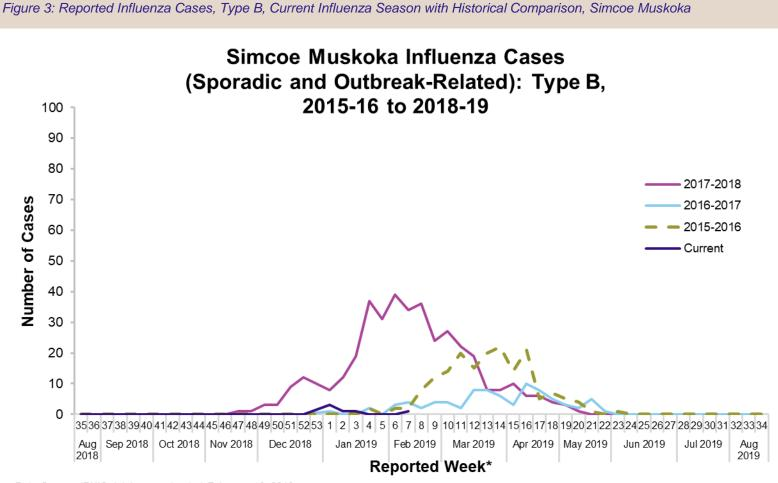
* Confirmed Cases

Historical Comparison

Figure 2: Reported Influenza Cases, Type A, Current Influenza Season with Historical Comparison, Simcoe Muskoka



*Case counts are based on reported date. Reported date is on average 7-10 days after onset date. For comparability between years, the surveillance week number is used in this graph. The alignment with the dates for the 2018-19 influenza season is provided for reference. Week 1 always corresponds with the week in which January 1 lands.



Data Source: iPHIS database, extracted February 19, 2019

*Case counts are based on reported date. Reported date is on average 7-10 days after onset date.

For comparability between years, the surveillance week number is used in this graph. The alignment with the dates for the 2018-19 influenza season is provided for reference. Week 1 always corresponds with the week in which January 1 lands.

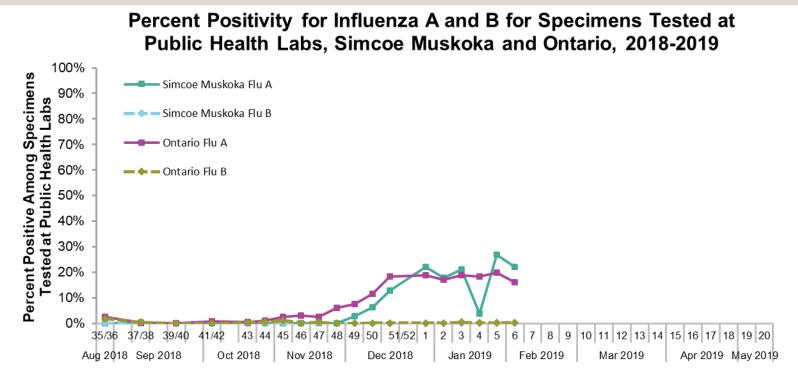
Percent positivity

Note: Percent positivity is reported with one week lag and does not included week 7.

The percentage of flu specimens that are positive (<u>percent positivity</u>) for Influenza A and Influenza B has peaked. The provincial percent positivity for influenza A in week 6 was reported at 16.1%, which is lower when compared to week 5. Influenza B percent positivity was reported at 0.3% for week 6.

Locally for week 6, percent positivity for influenza A was reported at 22.0%, while influenza B was 0.0%.

Figure 4: Percent Positivity, Influenza A & B, Simcoe Muskoka & Ontario, 2018-19



Specimen Submission Surveillance Week by Month

Data Source: Public Health Ontario Respiratory Pathogen Bulletin, extracted February 19, 2019

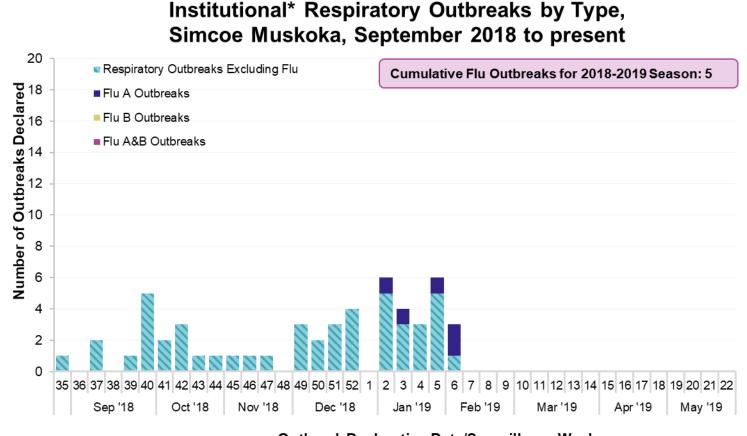
* Simcoe Muskoka percent positivity is based on relatively small numbers of positive tests and should be interpreted with caution. Data in this figure are reported with one week lag and do not include the most recently completed surveillance week.

Institutional Respiratory Outbreaks

There have been five *lab-confirmed institutional flu outbreaks* in Simcoe Muskoka since September 1, 2018.

- All are influenza A outbreaks.

Figure 5: Institutional Outbreaks by Respiratory Pathogen, Simcoe Muskoka, 2018-19



Outbreak Declaration Date/Surveillance Week

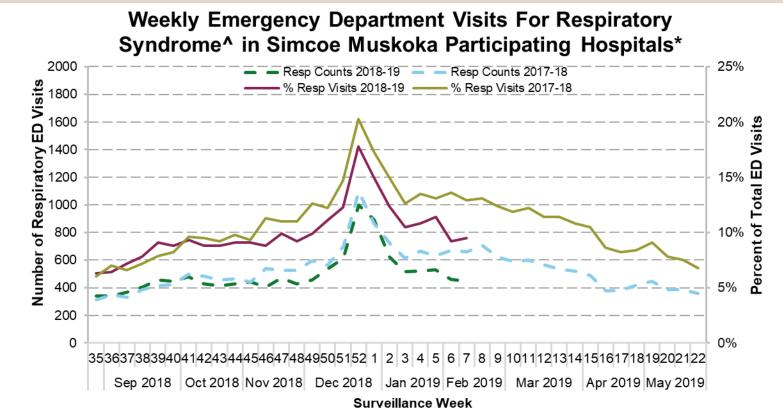
Data Source: SMDHU Outbreak Log, 2018-19, extracted February 19, 2019.

* Confirmed outbreaks. Institutions can include acute care facilities, long term care facilities, retirement homes and child care facilities.

Local Emergency Department Visits

Emergency department visits for respiratory syndrome in Simcoe Muskoka accounted for 9.5% of visits in week 7. This is similar when compared to week 6, and lower when compared to the same point in the 2017-18 season.

Figure 6: Emergency Department Visits for Respiratory Syndrome at Participating Simcoe Muskoka Hospital, 2017-18, 2018-19 Seasons



Data Source: Acute Care Enhanced Surveillance (ACES) System, extracted February 18, 2019

Data is considered preliminary and subject to change.

^A Respiratory syndrome is defined as "respiratory infection non croup, non bronchiolitis. Includes sore throat, cough, cold, ear infection, blocked ear, earache etc". This syndrome does not include influenza-like illness, which is "fever, myalgia, undifferentiated flu".

*Participating hospitals are: RVH, OSMH, MAH (Bracebridge and Huntsville), GBGH and CGMH. Includes Simcoe Muskoka residents and visitors.

The above data is provided through Acute Care Enhanced Surveillance (ACES), an emergency department (ED) syndromic surveillance system managed by <u>KFLA Public Health Informatics</u> for participating Ontario hospitals. Six hospitals participate in Simcoe Muskoka.

Vaccine Match and Influenza Strains

The trivalent 2018-2019 influenza vaccine for the northern hemisphere contains the following strains:

- A/Michigan/45/2015 (H1N1)pdm09-like virus;
- A/Singapore/INFIMH-16-0019/2016 (H3N2)-like virus; and
- B/Colorado/06/2017-like virus (B/Victoria/2/87 lineage).

Table 2: Local, Provincial and National Matched and Mismatched Flu Specimens and National Match Percent, 2018-19

Influenza Strains	Number of Specimens with Strain Characterization Results		National Match	
	Ontario	Canada	Percent [†]	
Influenza A Vaccine Strains				
Influenza A (H3N2) A/Singapore/INFIMH-16-0019/2016-like	25	42	4%	
Influenza A (H1N1) A/Michigan/45/2015-like	378	992	96%	
Influenza B Vaccine Strains				
B/Colorado/06/2017-like	1	7	29%	
B/Phuket/3073/2013-like virus (Quad vaccine only)	14	17	71%	

Data Source: Ontario and Canada Counts: Public Health Ontario Respiratory Pathogen Report, Table 7: Strain characterization completed on influenza isolates at the National Microbiology Laboratory Surveillance week 6, extracted February 19, 2019.

Provincial and national counts are reported with one week lag and do not include the most recently completed surveillance week. Surveillance weeks can be found <u>here</u>.

† Non-vaccine match strains are not reported. Percent match is based on antigenically similar strains. Antigenic similarity may not be reflective of influenza vaccine effectiveness.

As of week 6, 37 additional specimens did not grow to sufficient hemagglutination titers for antigenic characterization, but were found to be of the same genetic group as A/Singapore/INFIMH-16-0019/2016-like virus through sequence analysis.

Technical Notes

Definitions

<u>Percentage positivity</u>: the number of positive flu cases divided by the number of specimens tested at Public Health Ontario Labs

<u>Reported activity level</u>: the level of influenza activity that is reported to Public Health Ontario by Simcoe Muskoka, based on influenza cases and outbreaks. Definitions available <u>here</u>.

<u>Surveillance week</u>: The week number corresponding to the week of year, running Sunday to Saturday, inclusive, for reporting influenza activity. January 1 always falls within week 1. A list of the current season's surveillance weeks can be found <u>here</u>.

Limitations

Timeliness:

The provincial data are from one week previous because that is the most recent data available.

The hospital data, local counts of influenza, and outbreaks are current to date.

The number of cases listed in a given surveillance week may change as more information becomes available

Case-Follow-up and iPHIS Data Entry:

While Public Health Ontario only requires case information as provided by the laboratory report, the health unit investigates all outbreak cases, as information is available, in order to provide a more accurate local picture of adverse outcomes and subtyping.

Case Reporting:

Sporadic cases do not accurately describe all cases of influenza as those cases reported are skewed towards individuals more likely to seek medical care and be tested (e.g. young, elderly and immunocompromised).

Additional Resources

Simcoe Muskoka

- Influenza Fact Sheet
- Influenza HealthSTATS page

Provincial

- Ontario Respiratory Pathogen Bulletin
- Public Health Ontario Laboratory Respiratory Pathogen
 Surveillance Reports
- ILI Mapper

Week 6 Provincial Summary: For the 2018-2019 surveillance season to week 6, 7,289 laboratory-confirmed influenza cases have been reported across Ontario, 675 (9.3%) of which were reported in week 6. Among cumulative cases, 98.5% (7182/7289) were influenza A. Of the 1,436 reported influenza A cases with subtype information available, 25.2% (362/1436) were H3N2 and 74.8% (1074/1436) were (H1N1)pdm09.

(Source: Public Health Ontario Respiratory Pathogen Bulletin, Surveillance Week 6, extracted February 19, 2019)

National

• Public Health Agency of Canada FluWatch

International Resources

WHO Global Influenza Surveillance and Response System