# Weekly Influenza News



## Week 49: December 4 – December 10, 2016

#### Week in Review:

Influenza Activity Indicator	Assessment of Indicator*	Interpretation	
	Slightly Higher	<ul><li>2 local lab-confirmed case reported in week</li><li>49; 0 cases reported in week 48</li></ul>	
	Slightly Higher <sup>†</sup>	Simcoe Muskoka: flu A (0%); flu B (0%) Ontario: flu A increased to 5.0%; flu B (0.1%)	
	Similar	No institutional influenza outbreaks declared in the 2016/17 season	
	Similar	Predominant strains: Influenza A (H3N2) (88%)	
	Slightly Higher	Percentage of visits increased slightly from previous week; slightly higher than same period of 2015/16 season	
Week 49 Overall Assessment December 4 – December 10, 2016	Slightly Higher	Reported Activity Level: Sporadic	
		2 new cases of Flu A in SMDHU. Flu B activity is similar to the previous week.	

Notes: Reported activity level is based on the weekly submission of Appendix C to Public Health Ontario. Definition available here.

\*Compared to previous surveillance week

† Reported for week 48, assessment of indicator based primarily on provincial percent positivity due to low local counts

#### **Reported Local Influenza Cases**

In Simcoe Muskoka, there have been 4 **lab-confirmed influenza cases reported** as of 14 December 2016; 2 (50%) of which were reported in week 49 – this was higher when compared to week 48.

Of the 4 reported influenza A cases with subtype information available:

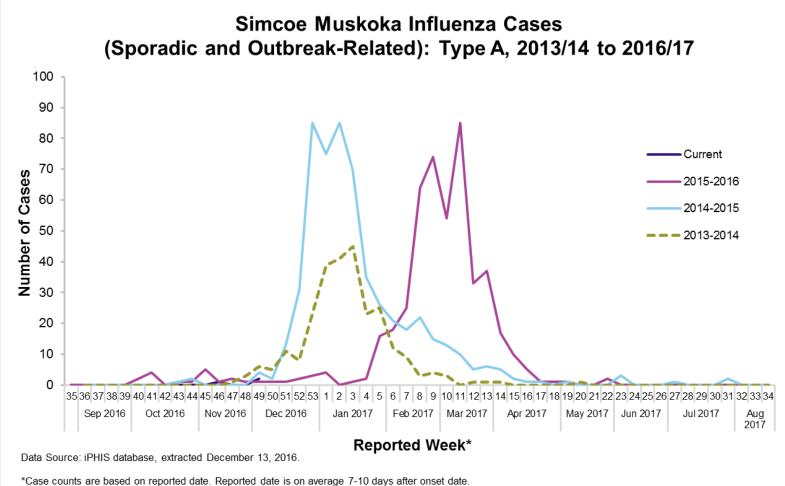
- 2 (50%) of the cases were influenza A, subtype H3.
- The other two have not yet been subtyped

Lab-confirmed Influenza Cases	Week 49		Season-to-Date			
	N	%	N	%		
Influenza A	2	100%	4	100%		
Influenza B	0	0%	0	0%		
Influenza A & B	0	0%	0	0%		
Total	2	100%	4	100%		
Notes: Data source: Communicable Disease Intake Database, extracted on December 13, 2016						

#### Table 1: Summary of influenza cases for 2016/17 season

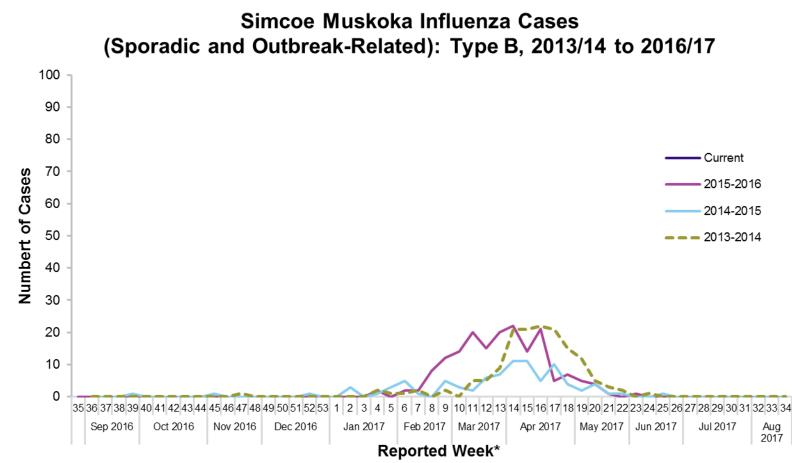
#### **Historical Comparison**

Figure 1: Reported Influenza Cases, Type A, Current Influenza Season with Historical Comparison, Simcoe Muskoka



For comparability between years, the surveillance week number is used in this graph. The alignment with the dates for the 2016-17 influenza season is provided for reference. Week 1 always corresponds with the week in which January 1 lands.

Figure 2: Reported Influenza Cases, Type B, Current Influenza Season with Historical Comparison, Simcoe Muskoka



Data Source: iPHIS database, extracted December 13, 2016.

\*Case counts are based on reported date. Reported date is on average 7-10 days after onset date. For comparability between years, the surveillance week number is used in this graph. The alignment with the dates for the 2016-17 influenza season is provided for reference. Week 1 always corresponds with the week in which January 1 lands.

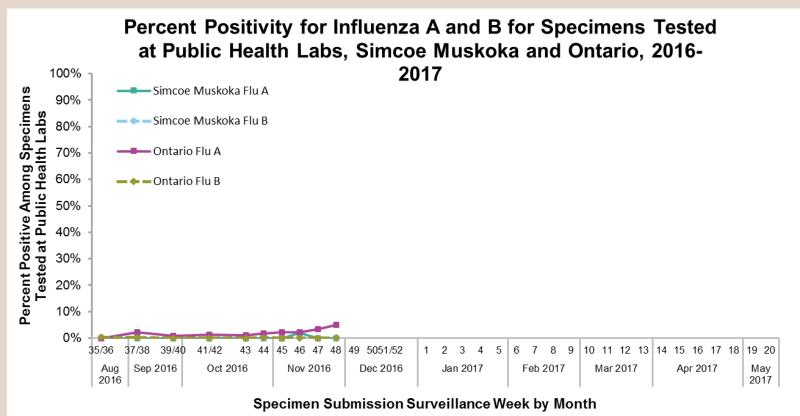
### **Percent positivity**

Note: Percent positivity is reported with one week lag and does not include week 49.

The percentage of flu specimens that are positive (<u>percent positivity</u>) for Influenza A has remained relatively stable over the past few weeks. However, the provincial percent positivity for influenza A in week 48 increased to 5.0% from 3.3% in the previous week. Influenza B percent positivity was reported at 0.1%.

For week 48, local percent positivity for influenza A was 0.0%; influenza B remained at 0.0%.

Figure 3: Percent Positivity, Influenza A & B, Simcoe Muskoka & Ontario, 2016/17



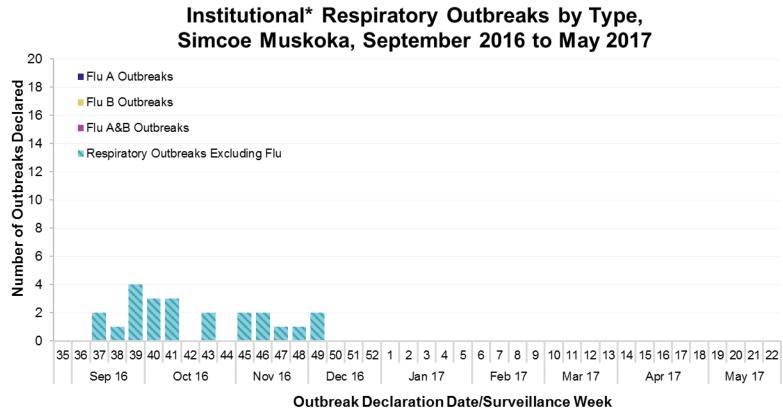
Data Source: Public Health Ontario Respiratory Pathogen Bulletin, extracted December 13, 2016.

\* Simcoe Muskoka percent positivity is based on relatively small numbers of positive tests and should be interpreted with caution. Data in this figure are reported with one week lag and do not include the most recently completed surveillance week.

#### **Institutional Respiratory Outbreaks**

There have been zero *lab-confirmed institutional flu outbreaks* in Simcoe Muskoka since September 1, 2016. There have been 23 respiratory outbreaks (where causative agent is not flu) during this time.

Figure 4: Institutional Outbreaks by Respiratory Pathogen, Simcoe Muskoka, 2016/17



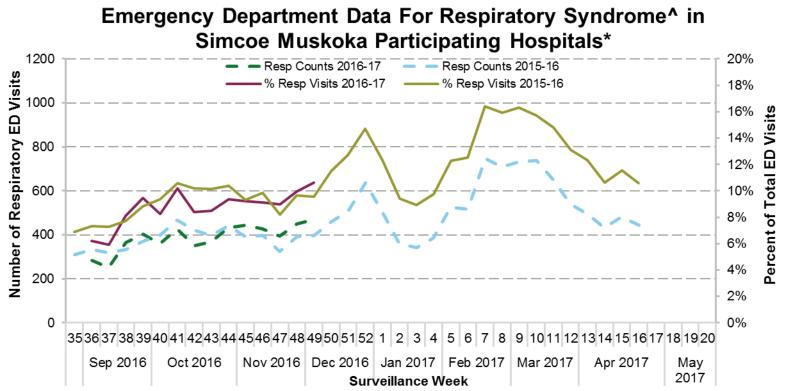
Data Source: SMDHU Outbreak Log, 2016-17. Extracted December 13, 2016.

\* Institutions can include acute care facilities, long term care facilities, retirement homes and child care facilities.

#### **Local Emergency Department Visits**

Emergency department visits for respiratory syndrome in Simcoe Muskoka accounted for 10.6% of visits in week 49. This is slightly higher than week 48, and slightly higher compared to the same time period in during the 2015-16 season.





Data Source: Acute Care Enhanced Surveillance (ACES) System, extracted December 13, 2016

A Respiratory syndrome is defined as "respiratory infection non croup, non bronchiolitis. Includes sore throat, cough, cold, ear infection, blocked ear, earache etc". This syndrome does not include influenza-like illness, which is "fever, myalgia, undifferentiated flu".

\*Participating hospitals are: RVH, OSMH, MAH (Bracebridge and Huntsville), GBGH and CGMH. Includes Simcoe Muskoka residents and visitors. As of Oct. 2016, an additional local hospital began feeding data to ACES; comparison of previous crude counts with the current flu counts should not be made.

The above data is provided through Acute Care Enhanced Surveillance (ACES), an emergency department (ED) syndromic surveillance system managed by <u>KFLA Public Health Informatics</u> for participating Ontario hospitals. Five hospitals participate in Simcoe Muskoka.

#### **Vaccine Match and Influenza Strains**

The trivalent 2016-2017 influenza vaccine contains the following strains:

- A/California/7/2009 (H1N1)pdm09-like virus;
- A/Hong Kong/4801/2014 (H3N2)-like virus;
- B/Brisbane/60/2008-like virus.

Table 2: Local, Provincial and National Matched and Mismatched Flu Specimens and National Match Percent, 2016-17

Influenza Strains	Simcoe Muskoka*	Ontario	Canada	National Match Percent <sup>†</sup>
Influenza A Vaccine Strains				
Influenza A (H3N2) A/Hong Kong/4801/2014-like	0	30	45	88%
Influenza A (H1N1) A/California/07/09-like	0	3	6	12%
Influenza B Vaccine Strains				
B/Brisbane/60/08-like	0	0	8	73%
B/Phuket/3073/13-like (Quad vaccine only)	0	1	3	27%

**Data Source:** Ontario and Canada Counts: Public Health Ontario Respiratory Pathogen Report, Table 8: Strain characterization completed on influenza isolates at the National Microbiology Laboratory, Surveillance week 48; SMDHU Counts: CD Intake Database, extracted December 14, 2016.

\*Simcoe Muskoka counts are current to the most recently completed surveillance week (week 49). Provincial and national counts are reported with one week lag and do not include the most recently completed surveillance week. Surveillance weeks can be found <u>here</u>.

† Non-vaccine match strains are not reported. Percent match is based on antigenically similar strains. As of week 48, an additional 52 specimens did not grow to sufficient hemagglutination titers for antigenic characterization, but were found to be of the same genetic group as A/Hong Kong/4801/2014-like virus through sequence analysis.

## **Technical Notes**

## **Definitions**

<u>Percentage positivity</u>: the number of positive flu cases divided by the number of specimens tested at Public Health Ontario Labs

<u>Reported activity level</u>: the level of influenza activity that is reported to Public Health Ontario by Simcoe Muskoka, based on influenza cases and outbreaks. Definitions available <u>here</u>.

<u>Surveillance week</u>: The week number corresponding to the week of year, running Sunday to Saturday, inclusive, for reporting influenza activity. January 1 always falls within week 1. A list of the current season's surveillance weeks can be found <u>here</u>.

#### Limitations

#### **Timeliness:**

The provincial data are from one week previous because that is the most recent data available.

The hospital data, local counts of influenza, and outbreaks are current to date.

The number of cases listed in a given surveillance week may change as more information becomes available

#### Case-Follow-up and iPHIS Data Entry:

While Public Health Ontario only requires detailed information on every fifth case of influenza reported to SMDHU, the health unit investigates all hospitalized influenza cases in order to ensure accurate adverse outcomes and subtyping data is available.

#### **Case Reporting:**

Sporadic cases do not accurately describe all cases of influenza as those cases reported are skewed towards individuals more likely to seek medical care and be tested (e.g. young, elderly and immunocompromised).

## **Additional Resources**

#### Simcoe Muskoka

- Influenza Fact Sheet
- Influenza HealthSTATS page

#### **Provincial**

- Ontario Respiratory Pathogen Bulletin
- Public Health Ontario Laboratory Respiratory Pathogen
  Surveillance Reports
- ILI Mapper

Week 48 Provincial Summary: Due to technical issues, iPHIS data presented in the week 48 issue of the Ontario Respiratory Pathogen Bulletin are for Week 47 and Public Health Ontario extracted the data on Wednesday, November 30, 2016. Data from other sources presented in the bulletin are for Week 48.

For the 2016-2017 surveillance season to date, 212 laboratory-confirmed influenza cases have been reported across Ontario, 46 (21.7%) of which were reported in week 47. Among cumulative cases, 90.6% (192/212) were influenza A. Of the 116 reported influenza A cases with subtype information available, 98.3% (114/116) were H3N2 and 1.7% (2/116) were (H1N1)pdm09. Influenza A activity in week 47 was low and within expected levels for this time of year.

(Source: Public Health Ontario Respiratory Pathogen Bulletin, Surveillance Week 48, extracted December 14, 2016)

### **National**

Public Health Agency of Canada FluWatch

#### **International Resources**

WHO Global Influenza Surveillance and Response System